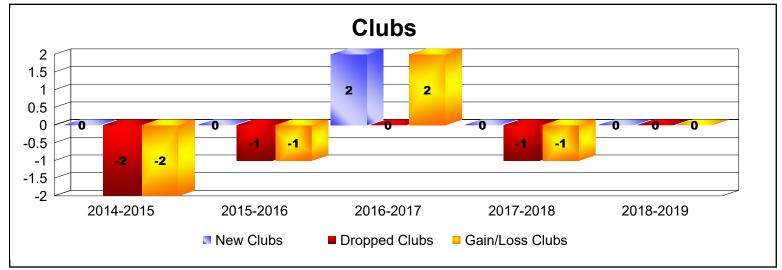
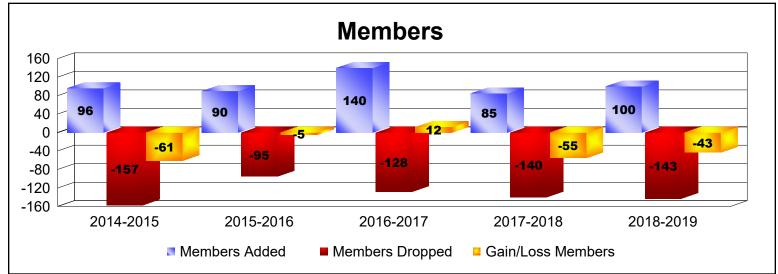
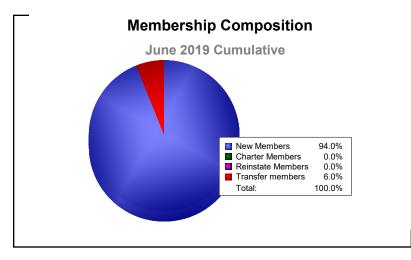
District O 3

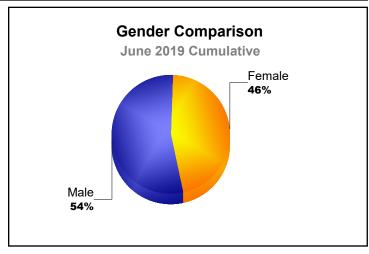
As of June 2019 Cumulative

Year	New Clubs	Dropped Clubs	Gain/ Loss Clubs	New Members	Charter Members	Reinstate Members	Transfer Members	Total Member Added	Total Members Dropped	Gain/ Loss Members
2014-2015	0	-2	-2	82	1	8	5	96	-157	-61
2015-2016	0	-1	-1	82	0	4	4	90	-95	-5
2016-2017	2	0	2	96	43	0	1	140	-128	12
2017-2018	0	-1	-1	80	0	2	3	85	-140	-55
2018-2019	0	0	0	94	0	0	6	100	-143	-43
Average	0	-1	0	87	9	3	4	102	-133	-30









MBR0065 Page 1 of 1 10/23/2019 1:29:27PM